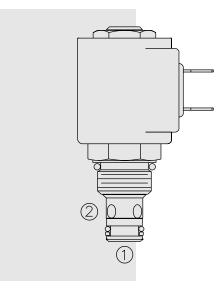
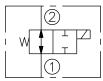
SV08-25 Spool, 2-Way, Normally Open

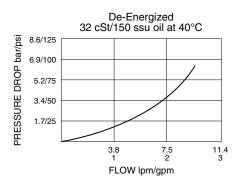


SYMBOLS

USASI/ISO:



PERFORMANCE (Cartridge Only)



DESCRIPTION

A solenoid-operated, 2-way, normally open, direct-acting, spool-type, screw-in hydraulic cartridge valve designed to function as a bidirectional blocking valve in low flow circuits.

OPERATION

When de-energized, the SV08-25 allows flow in both directions.

When energized, the valve's spool shifts to close bidirectionally.

Operation of Manual Override Option: To override, push button in and twist counterclockwise 180°. The internal spring will push the button out. In this position, the valve may be only partially shifted. To assure full override shift, pull the button out to its fullest extension and hold it in this position.

To return to normal valve function, push button in, twist clockwise 180°, and release. Override will be detented in this position.

FEATURES

- Hardened precision spool and cage for long life.
- Optional coil voltages and terminations.
- Efficient wet-armature construction.
- · Both ports may be fully pressurized.
- Cartridges are voltage-interchangeable.
- Manual override option.
- Optional waterproof E-Coils rated up to IP69K.
- Unitized molded coil design.
- Compact size.

RATINGS

Operating Pressure: 207 bar (3000 psi)

Flow: 9.5 lpm (2.5 gpm) max.

Internal Leakage: 82 cc/minute (5 cu. in./minute) max. at 207 bar (3000 psi) Temperature: -40 to 120°C with standard Buna seals

Coil Duty Rating: Continuous from 85% to 115% of nominal voltage

Initial Coil Current Draw at 20°C: Standard Coil: 1.2 amps at 12 VDC; 0.13 amps at 115 VAC (full wave rectified). E-Coil: 1.4 amps at 12 VDC; 0.7 amps at 24 VDC

Minimum Pull-in Voltage: 85% of nominal at 207 bar (3000 psi)

Filtration: See page 9.010.1

Fluids: Mineral-based or synthetics with lubricating properties at viscosities of 7.4 to 420 cSt (50 to 2000 ssu)

Installation: No restrictions; See page 9.020.1

Cavity: VC08-2; See page 9.108.1

Cavity Tool: CT08-2XX; See page 8.600.1

Seal Kit: SK08-2X-M; See page 8.650.1

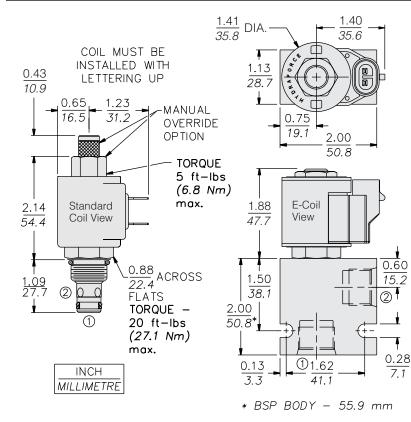
Coil Nut: Part No. 7004400;

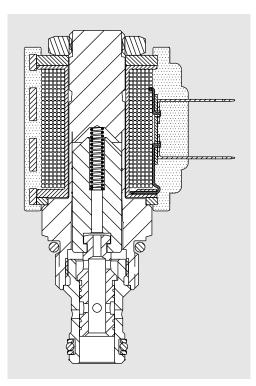
For E-coils manufactured prior to 1-1-04, see page 3.400.1 for coil nut info.



SV08-25

DIMENSIONS





MATERIALS

- Cartridge: Weight: 0.09 kg. (0.20 lbs.); Steel with hardened work surfaces. Zinc-plated exposed surfaces; Buna N O-rings and back-up standard. Standard Ported Body: Weight:
- 0.16 kg. (0.35 lbs.); Anodized high-strength 6061 T6 aluminum alloy, rated to 240 bar (3500 psi); See page 8.008.1. Ductile iron and steel bodies available; consult factory.
- Standard Coil: Weight: 0.11 kg. (0.25 lbs.); Unitized thermoplastic encapsulated, Class H high temperature magnetwire; See page 3.200.1.
- E-Coil: Weight: 0.14 kg. (0.3 lbs.); Fully encapsulated with rugged external metal shell; Rated up to IP69K with integral connectors; Note: See page 3.400.1 for all E-Coil retrofit applications.

TO ORDER

SV08-25					
<u>Option</u> None Manual Override Screen	(Blank) M S	<u>S</u> 0 La 10 10	Coltage titd. Coil ess Coil** 0 VDC⁺ 2 VDC	DS DG DL	Termination (VDC) Std. Coil Dual Spades DIN 43650 Leadwires (2)
Porting Cartridge Only SAE 4 SAE 6 SAE 8 1/4 in. BSP* 3/8 in. BSP*	0 4T 6T 8T 2B 3B	24 24 36 30 48 44 24 24 115 1 230 23	2 VDC 4 VDC 6 VDC 8 VDC 4 VAC 15 VAC 30 VAC ss Std. Coil Nut	DL/W DR AG AP	Leads w/Weatherpak® Connectors Deutsch DT04-2P Termination (VAC) Std. Coil DIN 43650 1/2 in. Conduit
1/2 in. BSP* *BSP Body U.K. Mfr. Only Seals Buna N (Std.) Fluorocarbon	4B N V	<u>E</u> 10 1 12 1 20 2	/ or DL attions only [0 VDC [2 VDC 20 VDC 24 VDC		Termination (VDC) <u>E-Coil</u> Deutsch DT04-2P (IP69K Rated) Metri-Pack® 150 (IP69K Rated) ils with internal diode are ailable. Consult factory.